LMS FOR FELLOWS: VIEWING ED SERIES CONTENT

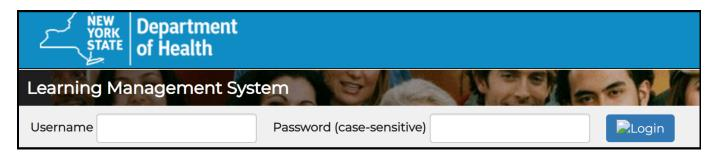
NYLearnsPH LMS https://www.nylearnsph.com

Welcome to the LMS!

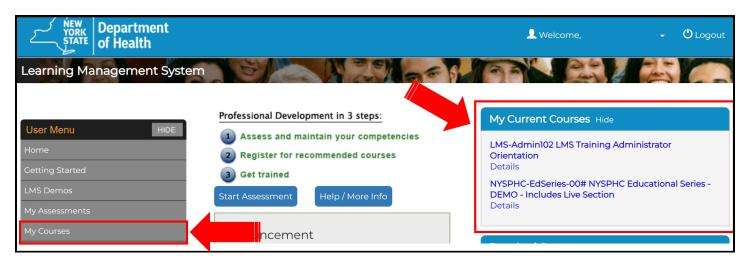
We hope you are enjoying the New York Learns Public Health (NYLearnsPH.com) Learning Management System (LMS) so far! This guide outlines how to access and view Educational Series courses in the LMS.

Here's how to get started:

Step 1: Start by navigating to the <u>NYLearnsPH Log in Page</u> (shown below) and log in using your username and password.

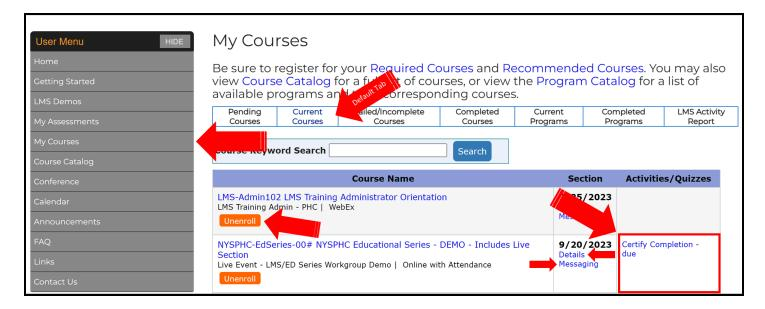


Step 2: Once you are logged in and on the LMS home page, the Educational Series courses can be accessed on the LMS homepage under *My Current Courses*, or by clicking on *My Courses* in the navigation menu on the left. Click on *Home* in the navigation menu to return to the homepage.



Step 3: You can access the courses, and also a variety of tools to help you interact with the courses, by clicking on *My Courses* in the User Menu on the left side of the page.

- **My Courses** is where users can access a learning transcript which includes current and completed courses and programs.
- You can navigate around My Courses by selecting any of the tabs across the top including Pending, Current and Completed Courses, Current and Completed Programs, and LMS Activity Report.
- From My Courses Current Courses you can view Section Details, use the Messaging tool, Launch online courses, complete online Quizzes/Activities (e.g., Evaluations) or Unenroll from a course.



Congrats! You have successfully accessed the Educational Series on the LMS.



Contact Us

For questions about your LMS registration or login and password, please contact the LMS support contacts listed below. For all other questions about content in the LMS, contact your regional Fellowship Placement Coordinator or Fellowship Placement Specialist or view the help content on the Training & Resources website.

Contact Information

518-473-4223 (Press 3 for Abbey)

edlearn@health.ny.gov

Online LMS Help Resources for Fellows



LMS Support