

Vaccination Promotion through Epidemiology

Highlighting Local Covid-19 Trends and Risk Factors in Greene County, New York to Increase Vaccine Uptake

Greene County Public Health Department





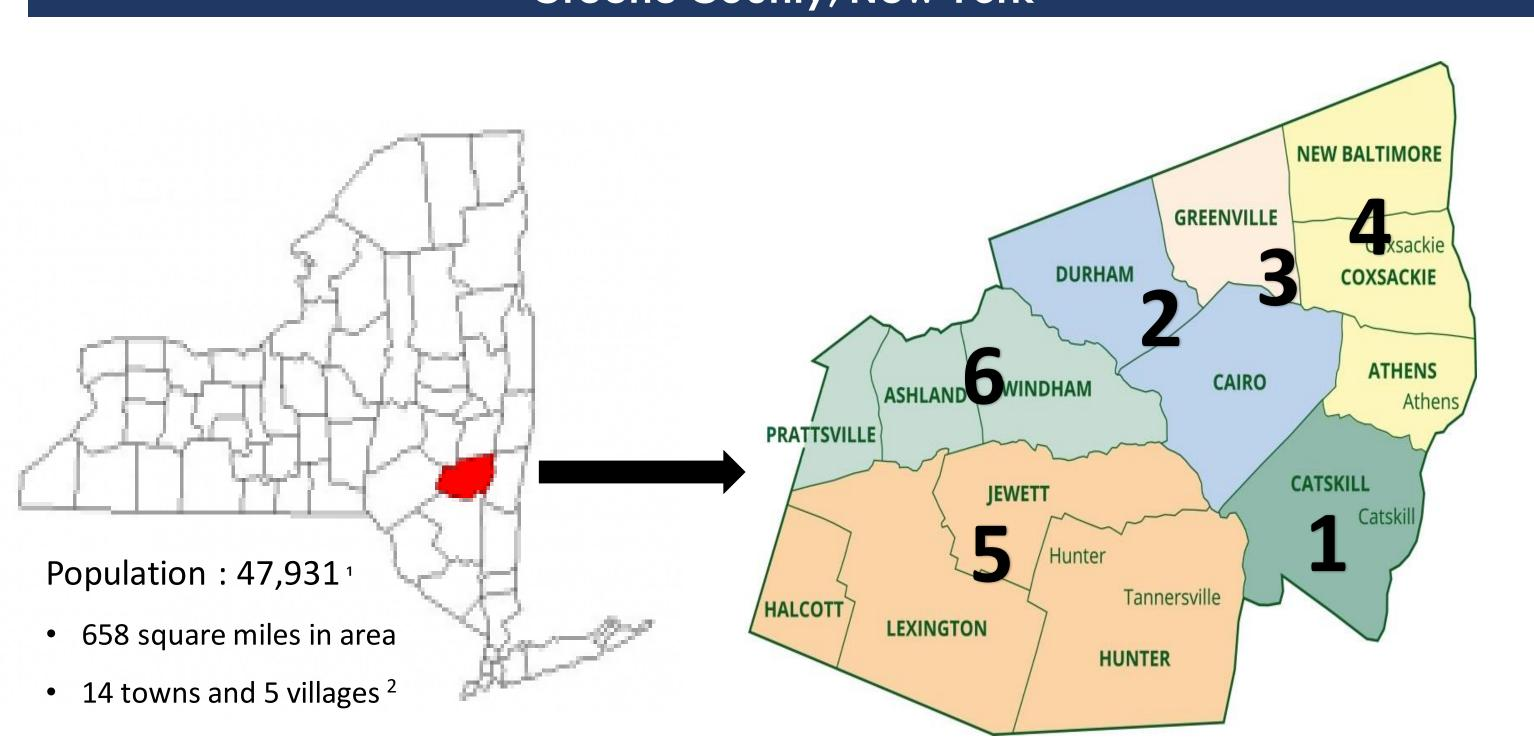
Abstract

Greene County is a rural county boardered by the Hudson river and Catskill mountains. This data analysis compiles the Covid-19 cases, vaccination coverage, co-morbidities and mortality rate in Greene County.

Data from June 2020 through December 2022 was collected from the New York State data collection system, CommCare. The dataset was cleaned, stratified and analyzed based on region, age, gender, vaccination status, co-morbidities and whether or not case was hospitalized, or deceased.

The goal of Greene County Public Health Department is to increase vaccination rates to 70% by December 2024. This data analysis was conducted to aid in designing a vaccination campaign in furtherance of this goal. Greene County Public Health Department will target outreach by geographical area, age group and comorbidity status.

Greene County, New York



Covid-19 by Region

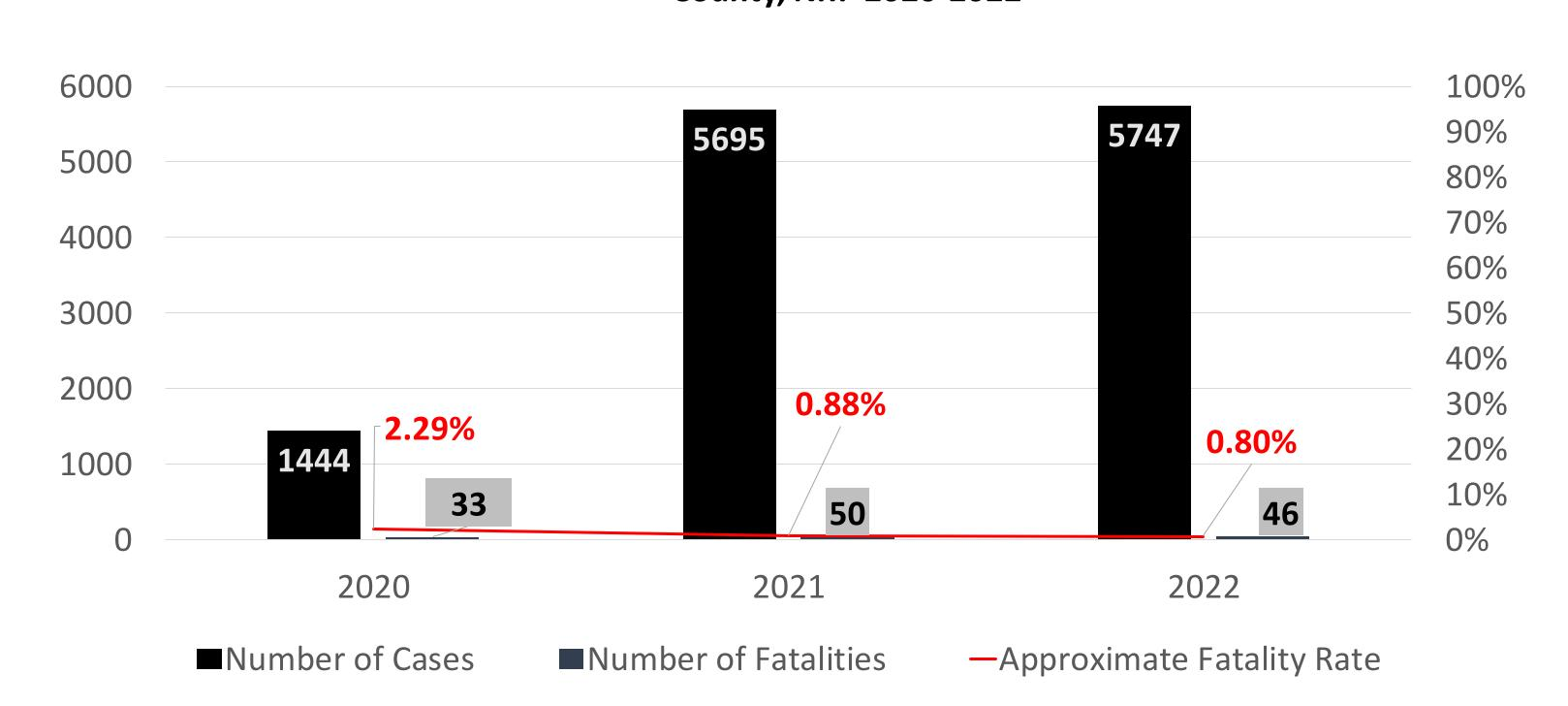
Vaccination, Cases and Fatalities by Region. Greene County, NY 2020-2022

	Region 1	Region 2	Region 3	Region 4	Region 5	Region 6
% Cases	31%	18%	9%	31%	6%	6%
Case Rank	1	2	5	3	6	4
%Fatalities	53%	16%	5%	18%	5%	3%
Fatality Rank	1	2	4	3	5	6
% Vaccinated	62%	61%	75%	62%	64%	53%
Vaccination Rank	3	5	1	4	2	6

*Greene County vaccination rates (retrieved August 31, 2023)

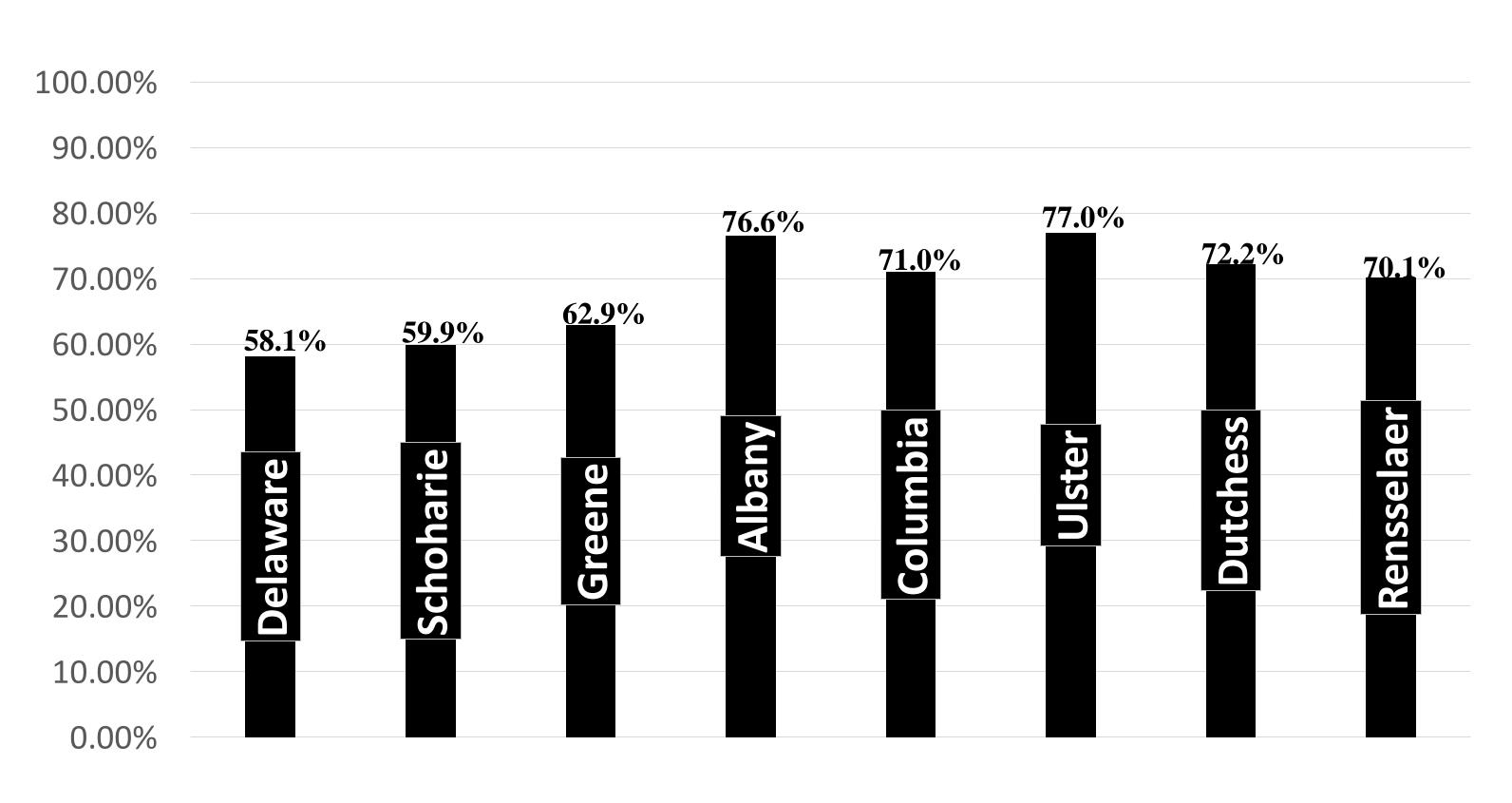
Cases and Fatalities

Number of Cases, Number of Fatalities and Approximate Fatality Rate. Greene County, N.Y. 2020-2022



Vaccination Percentages by County

Vaccination Percentage of Covid-19 Greene County N.Y. August 31, 2023



Greene County vaccination rate 62.9% (retrieved August 31, 2023) Current percentages can be viewed scanning QR code



Co-Morbidities and Fatalities Comorbidities of Fatalities for Covid-19. Greene County, NY 2020-2022 70% 40% 30% 20% 0%

Age Category and Fatalities

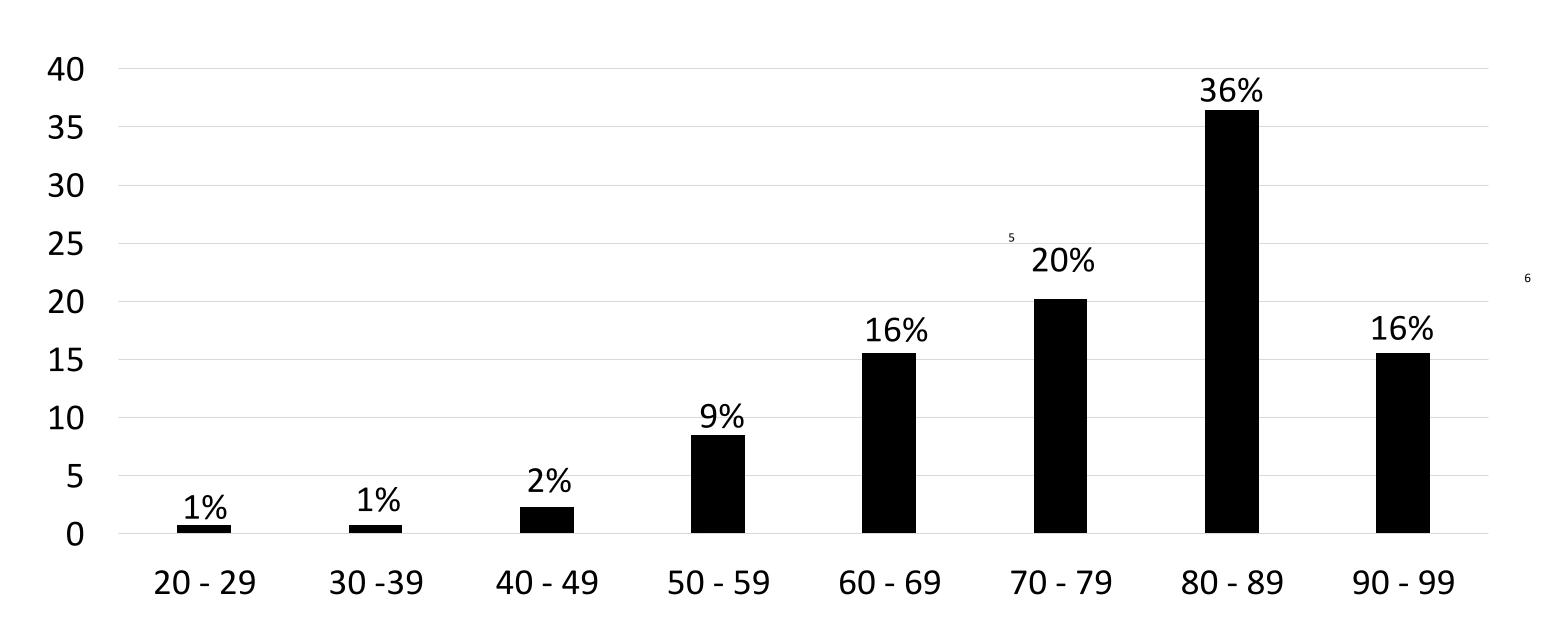
Lung Disease/COPD

A-Fib

Diabetes

HTN or CVD

Fatalities of Covid-19 by age group. **Greene County N.Y. 2020-2022**



References

- 1. U.S. Census Bureau. (2020, April 1).U.S. Bureau Quickfacts: Greene County, New York. Retrieved from https://www.census.gov/quickfacts/fact/table/greenecountynewyork/POP010220#POP010220
- 2. Greene County Government.(2021, September 9). Facts and History. Retrieved from https://www.greenegovernment.com/our-page-2 community/facts-and-history
- 3. U.S. Census Bureau (2021). American Community Survey 5-year estimates. Retrieved from Census Reporter Profile page for Greene County, NY http://censusreporter.org/profiles/05000US36039-greene-county-ny/
- 4. Centers for Disease Control and Prevention. (2022) Preliminary Estimated Influenza Illnesses, Medical visits, Hospitalizations, and Deaths in the United States – 2021-2022 influenza season. Retrieved from https://www.cdc.gov/flu/about/burden/2021-2022.htm#2021-burden-est
- 5. (2020). Fact-checking Trump's attempt to erase his previous coronavirus response | CNN Politics. CNN. https://www.cnn.com/2020/03/31/politics/fact-check-trump-coronavirus-march-31/index.html
- 6. (2022). Similarities and Differences between Flu and COVID-19. Centers for Disease Control and Prevention. https://www.cdc.gov/flu/symptoms/flu-vs-covid19.htm